

## 350 KW / 438 KVA POWERED by



#### **MODEL**

TP-P350-T3-60

Triton Power is a world leader in the design, manufacture of stationary, mobile and rental generator sets and Power Modules from 10 to 2000 kW.

Through our commitment to quality we manufacture with only the highest quality components from companies like Cummins, John Deere, Perkins, Marathon, and Deep Sea. All of this plus our worldwide warranty, customer service professionals, is why Triton is the



### THE POWER OF QUALITY

Available Voltage	Standby	kVA	438	
3 Phase		kW	350	
120/208, 110/220, 120/240, 277/480	Prime	kVA	400	
Power Factor 0.8		kW	320	

**Standby**: Continuous running at variable load for duration of an emergency. No overload is permitted on these ratings. In accordance with ISO 3046. **Prime**: Continuous running at variable load for unlimited periods with 10% overload available for 1 hour in any 12 hour period. In accordance with ISO 8528, ISO 3046.

- High quality, reliable and complete power unit
- Compact design
- Easy start and maintenance
- Every generator set is subject to a comprehensive test program
  which includes full load testing and checking and providing of all
  control and safety shut down functions testing
- Full engineered with a wide range of options and accessories:
  - Sound Attenuated Enclosure
  - Trailer with fuel tank
  - UL Listed Fuel Tank
  - Permanent Magnet Generator
  - Electronic Governor











ENGINE INFORMATION					
ENGINE MAKE		PERKINS			
Model		2206D-E13TAG2			
Tier Rating		Tier 3			
Engine Speed	RPM	1800			
Engine Power Output at	kWm	407			
rated rpm	HP	546			
Cooling		Radiator Cooled			
Aspiration		Turbocharged & air-to-air charge cooled			
Total Displacement	Liter	12.5			
No. of Cylinders and Build		6-inline			
Bore and Stroke	mm x mm	130 x 157			
Compression Ratio		16.3:1			
Governor		Electronic control			
Fuel Consumption (L/hr)	Full Load	87			
	75% Load	67			
	50% Load	48			
Fuel Tank Capacity (Non-UL)	Liter	900 Open / 800 SAE			
Oil Capacity	Liter	40			
Coolant Capacity	Liter	51.4			
Radiator Cooling Air	m³/min	788			

The 2200 Series engine has been developed using the latest engineering techniques and builds on the strengths of the already very successful 2000 Series family and addresses today's uncompromising demands within the power generation industry. Developed from a proven heavy-duty industrial base, these products offer superior performance and reliability.

The 2206D-E13TAG range are 6 cylinder, turbocharged air-to-air charge cooled diesel engines. It's premium features provide exceptional power to weight ratio resulting in exceptional fuel consumption. The overall performance and reliability characteristics make this the prime choice for today's power generation industry.

#### Product Support

- Perkins actively pursues product support excellence by ensuring our distribution network invest in their territory - strengthening relationships and providing more value to you, our customer
- Through an experienced global network of distributors and dealers, fully trained engine experts deliver total service support around the clock, 365 days a year.



# CONTROLLER INFORMATION DEEP SEA MODEL 7420

The DSE7420 is a control module for single gen-set applications. The module incorporates a number of advanced features to meet the most demanding on-site applications. The DSE7420 is an Automatic Start Control Module designed to start and stop diesel and gas generating sets that include electronic and non-electronic engines. The module includes USB, RS232 and RS485 ports as well as dedicated DSENet® terminals for expansion device connectivity. The modules are simple to operate and feature a simple menu layout for improved clarity. Enhanced features include a real time clock for enhanced event and performance monitoring, Ethernet communications for low cost monitoring, dual mutual standby to reduce engine wear and tear, and preventative maintenance features to detect engine part faults prior to a major problem occurring.

MAIN FEATURES:

#### **NEW FEATURES**

- Neutral position on breakers
- · Mains current protection
- Improved mains detection 3phase 3 wire
- Additional programmable logic
- Improved modem diagnostics
- Remote control sources (10) can be accessed via SCADA
- Additional electrical trip options
- · Additional start delay functions
- · Oil pressure values from additional engines
- Front panel editing of scheduler
- Now displays kW as % of rated kW setting STANDARD FEATURES
- Backed up real time clock
- True dual mutual standby with load balancing timer
- Ethernet communications
- · Multiple date and time maintenance scheduler
- 132 x 64 pixel LCD display
- · Configurable display languages
- Programmable event logging (250), showing reason, date and time
- Robust module enclosure
- · Five key menu navigation
- Durable soft touch membrane buttons
- Fully configurable via PC software

- LED and LCD alarm indication
- Engine exercise mode
- · Configurable start & fuel outputs
- kWh monitoring
- · Automatic load transfer
- (11)Configurable inputs
- (8) Configurable outputs
- · Configurable timers and alarms
- Modbus RTU / TCP
- Magnetic pick-up
   Selected front panel programming
- Multiple date and time exercise scheduler
- · Configurable display pages
- Programmable load shedding/acceptance
- Mutual standby
- Preventative maintenance
- kW overload protection
- 3 alternative configurations
- Unbalanced load protection
- SMS messaging (external modem required)
- · Power save mode
- Security levels PC software has password system to control access to PC software features
- Configuration file downloads from an external memory device
- RS232 & RS485 communications
- DSENet® compatible

### **BENEFITS**

- 132 x 64 pixel ratio makes information easy to read
- Real time clock provides accurate event logging
- · PC software is license free
- Set maintenance periods can be configured to maintain optimum engine performance
- Ethernet communications provides advanced remote monitoring at low cost
- Modules can be integrated into building management systems
- · Preventative maintenance avoids expensive engine down time
- Advanced PCB layout ensures high reliability

#### **OPERATION**

The module is operated using the front STOP/RESET, MANUAL, AUTO, TEST and START pushbuttons. An additional pushbutton next to the LCD display is used to scroll through the modules metering displays.



ALTERNATOR INFORMATION				
Manufacturer	Stamford Newage - HCI444E			
Design	Brushless single bearing, revolving field			
Stator	2/3 pitch			
Rotor	Single bearing, flexible disc			
Insulation System	Class H			
Standard Temperature Rise	125 -163°C Continuous			
Exciter Type	Self Excited			
Phase Rotation	A (U), B (V), C (W)			
Alternator Cooling	Direct drive centrifugal blower fan			
AC Waveform Total Harmonic Distortion	No load < 1.5%. Non distorting balanced linear load < 5%			
Telephone Influence Factor (TIF)	<50 per NEMA MG1-22.43			
Telephone Harmonic Factor (THF)	<2%			

## STANDARD ITEMS

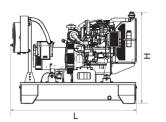
- Mainline Circuit Breaker
- Mainine Circuit Breaker
  Generator Set mounted on Heavy Duty Steel Base Frame
  Anti-Vibration Pads between Engine/Alternator and Frame
  8 to 10 Hour Base Fuel Tank (up to 600 kW)
  Forklift Pockets within Base Frame (up to 400 kW)
  Battery Charging Alternator


OPTIONAL ITEMS		
ENGINE OPTIONS	Engine Block Heater     Racor Fuel Water Separator     Oil Heater	
ALTERNATOR OPTIONS	Permanent Magnet Generator     Anti-Condensation Heater     Oversized Alternator (Motor Starting)	
OTHER OPTIONS	<ul> <li>Sound Attenuated Enclosure with Critical Silencer (70 db at 7 meters)</li> <li>Trailer (with or without fuel tank)</li> <li>UL-142 Base Mounted Fuel Tank</li> <li>Residential or Critical Grade Silencer</li> </ul>	



## WEIGHT AND DIMENSIONS

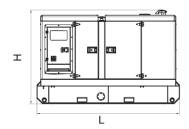






SKID MOUNTED GENERATOR			
DIMENSIONS (LxWxH)	mm	3400 x 1090 x 2150	
DRY WEIGHT	kg	3130	







SOUND ATTENUATED GENERATOR			
DIMENSIONS (LxWxH)	mm	4242 x 1400 x 2512	
DRY WEIGHT	kg	4473	

#### FEATURES AND BENEFITS OF ENCLOSURE:

- All enclosure parts are modular
- No welding to reduce corrosion
- Doors on both sides for easy maintenance
- All metal parts are powder coated

- Critical Exhaust Silencer Included
- Thermally insulated exhaust system
- Emergency stop located on exterior
- Easy Lifting and Moving



TRITON POWER CORP 8511 NW 61 STREET MIAMI, FL USA

305-592-6300 Fax: 305-592-5900 email: <u>info@tritonpower.com</u>

www.gopower.com

Triton Power is a subsidiary of Americas Generators, Inc.