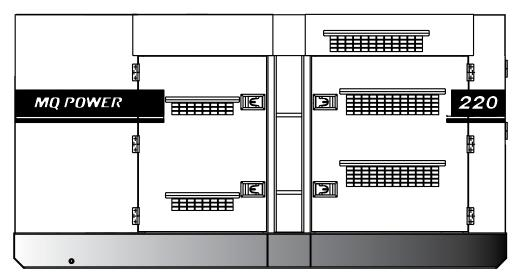
# WhisperWatt™ 220

Prime Rating — 176 kW (220 kVA) Standby Rating — 194 kW (242 kVA)

3-Phase, 60 Hertz, 0.8 PF



#### STANDARD FEATURES

- Heavy duty, 4-cycle, electronic direct injection, turbocharged, charged air cooler, variable speed fan, diesel engine provides maximum reliability.
- Brushless alternator reduces service and maintenance requirements and meets temperature rise standards for Class F insulation systems.
  - Open delta alternator design provides virtually unlimited excitation for maximum motor starting capability.
  - Automatic voltage regulator (AVR) provides precise regulation.
- Electronic governor system maintains frequency to ±0.25%.
- Full load acceptance of standby nameplate rating in one step (NFPA 110, para 5-13.2.6).
- Sound attenuated, weather resistant, steel housing provides operation at 74 dB(A) at 23 feet. Fully lockable enclosure allows safe unattended operation.
- Internal fuel tank with direct reading fuel gauges are standard.
- E-coat and powder coat paint provides durability and weather protection.
- Digital engine gauges including oil pressure, water temperature, battery volts, engine speed, and fuel level.
- Analog generator instrumentation including AC ammeter, AC voltmeter, frequency meter, ammeter phase selector switch, voltmeter phase selector switch, and voltage regulator adjustment potentiometer.

- ECU835 microprocessor-based digital generator controller.
  - Remote 2-wire start/stop control.
  - High visibility LCD display with heated screen and alphanumeric readout.
  - Operational temperature range of -40° to 85° C.
  - Modbus interface for gauge panel and expansion options.
- Automatic safety shutdown system monitors the water temperature, engine oil pressure, low coolant, low DEF, overspeed, and overcrank. Warning lights indicate abnormal conditions.
- Fully covered power panel. Three-phase terminals and single phase receptacles allow fast and convenient hookup for most applications including temporary power boxes, tools and lighting equipment. All are NEMA standard.
- Fuel/water separator. Removes condensation from fuel for extended engine life. Panel mounted alarm light included.
- Emergency stop switch when manually activated, shuts down generator in the event of an emergency.
- EPA emissions certified Tier 4 Final emissions compliant.
  - Engine fitted with DOC, DPF and SCR.



# DCA220SSJU4F MQ POWER Whisperwatt™ Series

## **SPECIFICATIONS**

Generator Specifications		
Design	Revolving field, self-ventilated Drip-proof, single bearing	
Armature Connection	Star with Neutral	
Phase	3	
Standby Output	194 KW (242 KVA)	
Prime Output	176 KW (220 KVA)	
3Ø Voltage (L-L/L-N) Voltage Change-Over Bus Bars at 3Ø 240/139	208Y/120, 220Y/127, 240Y/139	
3Ø Voltage (L-L/L-N) Voltage Change-Over Bus Bars at 3Ø 480/277	416Y/240, 440Y/254, 480Y/277	
1Ø Voltage (L-L/L-N) Voltage Change-Over Bus Bars at 1Ø 240/120	N/A	
Power Factor	0.8	
Voltage Regulation (No load to full load)	±0.5%	
Generator RPM	1800	
Frequency	60 Hz	
No. of Poles	4	
Excitation	Brushless with AVR	
Frequency Regulation: No Load to Full Load	Isochronous under varying loads from no load to 100% rated load	
Frequency Regulation: Steady State	±0.25% of mean value for constant loads from no load to full load	
Insulation	Class F	
Sound Level dB(A) Full load at 23 feet	74	

Engine Specifications	
Make / Model	John Deere / 6068HFG09
Emissions	EPA Tier 4 Final Certified
Starting System	Electric
Design	4-cycle, water cooled, direct injection, turbocharged, charged air cooled, EGR, DOC, DPF and SCR.
Displacement	415 in <sup>3</sup> (6.8 liters)
No. cylinders	6
Bore x Stroke	4.17 x 4.99 in. (106 x 127 mm)
Gross Engine Power Output	322 hp (241 kW)
BMEP	316 psi (2180 kPa)
Piston Speed	1500 ft/min (7.62 m/s)
Compression Ratio	16.7 : 1
Engine Speed	1800 rpm
Overspeed Limit	2070 rpm
Oil Capacity	8.18 gallons (31 liters)
Battery	12V 150Ah x 1

Fuel System		
Recommended Fuel	ASTM-D975-No.1	& No.2-D*
Maximum Fuel Flow (per hour)	44.3 gallons (1	68 liters)
Maximum Inlet Restriction (Hg)	8.9 in (225	mm)
Fuel Tank Capacity	69 gallons (26	0 liters)
Fuel Consumption	gph	lph
At full load	12.5	47.1
At 3/4 load	9.7	36.4
At 1/2 load	6.9	26.1
At 1/4 load	4.4	16.7
DEF Tank Capacity	14.5 gallons (55 liters)	
* - Use ultra-low sulfur diesel fuel.		

Cooling System	
Fan Load	19.4 hp (14.5 kW)
Coolant Capacity (with radiator)	10.3 gallons (39 liters)
Coolant Flow Rate (per minute)	111 gallons (420 liters)
Heat Rejection to Coolant (per minute)	8,652 Btu (9.13 MJ)
Heat Rejection from Engine (per minute)	882.8 Btu (0.93 MJ)
Maximum Coolant Friction Head	7.3 psi (50 kPa)
Maximum Coolant Static Head	78.7 ft. (24.1 m)
Ambient Temperature Rating	104°F (40°C)

Air	
Combustion Air	537 cfm (15.2 m³/min)
Maximum Air Cleaner Restriction	25 in. H <sub>2</sub> O (6.25 kPa)
Alternator Cooling Air	1459 cfm (41.3 m³/min)
Radiator Cooling Air	9450 cfm (267.5 m³/min)

Exhaust System	
Gas Flow (full load)	1,123 cfm (31.8 m³/min)
Gas Temperature	831°F (444°C)
Maximum Back Pressure	70 in. H₂O (23.96 kPa)

Amperage	
Rated Voltage	Maximum Amps
1Ø 120 Volt	488.9 Amps (4 wire)
1Ø 240 Volt	244.4 Amps (4 wire)
3Ø 240 Volt	529 Amps
3Ø 480 Volt	264 Amps
Main Line Circuit Breaker Rating	600 Amps
Over Current Relay Trip Set Point 480V Mode Only	256 Amps

## **WARRANTY\***

## John Deere Engine

12 months from date of purchase with unlimited hours or 24 months and prior to the accumulation of 2000 hours (whichever comes first).

#### Generator

24 months from date of purchase or 2000 hours (whichever occurs first).

#### **Trailer**

12 months excluding normal wear items.

\*Refer to the express written, one-year limited warranty sheet for additional information.

## **NOTICE**

Specifications sheet is subject to change and is not intended for use in installation design.




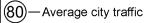
# DCA220SSJU4F

# MQ POWER Whisperwatt™ Series

#### **MQ POWER DECIBEL LEVELS**

Our soundproof housing allows substantially lower operating noise levels than competitive designs. WhisperWatts are at home on construction sites, in residential neighborhoods, and at hospitals — just about anywhere.



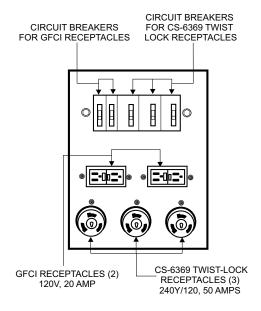


## WhisperWatt at 23 feet

- 0) Inside car at 60 mph
- (60) Air conditioner at 20 feet
- (50) Normal conversation



#### **GENERATOR OUTPUT PANEL**



#### **OPTIONAL GENERATOR FEATURES**

- **Parallel Controls** provides the ability to connect multiple generators together into a single power generation system.
- PowerBalance<sup>™</sup> designed to assist generators when operating under low temperature and/or low load conditions to insure peak performance.
- **Battery charger** provides fully automatic and self-adjusting charging to the generator's battery system.
- **Jacket water heater** for easy starting in cold weather climates below 0° (1500 watts).
- **Heavy-Duty batteries** long life batteries provide extra engine cranking power.
- Trailer mounted package highway legal trailer with electronic or surge brakes on all axles. Extra capacity fuel tanks are also available.

#### **OPTIONAL CONTROL FEATURES**

■ Audible alarm alerts operator of abnormal conditions.

#### **OPTIONAL FUEL CELL FEATURES**

- Trailer Fuel Tank a second fuel cell located in the trailer allows for extended run time.
- Sub-base fuel cells (double wall) additional fuel cell for extended runtime operation. Contains a leak sensor, low fuel level switch, and a secondary containment tank. UL142 listed.
- 12 hours of minimum run time.
- 24 hours of minimum run time.

#### OPTIONAL OUTPUT CONNECTIONS

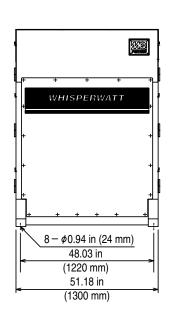
- Cam-Loks provide quick disconnect alternative to bolt-on connectors.
- Pin and Sleeve Connectors provide industry standard connectors for all voltage requirements.
- Output Cable available in any custom length and size configuration.



# DCA220SSJU4F

# **MQ POWER Whisperwatt™ Series**

## **DIMENSIONS**



	35.83 in 1970 mm	43.70 in (1110 mm)	
19.45 in (494 mm)			1050 mm)
	1910 mm)	43.70 in (1110 mm	
	~	·	

Weight	
Dry Weight	7,695 lbs. (3,490 kg)
Wet Weight	8,489 lbs. (3,850 kg)
Max. Lifting Point Capacity	14,050 lbs. (6,373 kg)

#### 70.86 in (1800 mm) 220 **MQ POWER** 26.38 in (670 mm) 35.43 in 35.43 in 35.43 in 7.87 in 23.62 in (900 mm) (900 mm) (600 mm) (900 mm) (200 mm) 137.79 in (3500 mm) 76.97 in (1955 mm)

# NOTICE

Features and Specifications are subject to change without notice.

Generator can be placed on MQ Trailer Model TRLR220XF (H/E).

#### Manufactured by Denyo Co.

Your Multiquip dealer is:

© COPYRIGHT 2017 MULTIQUIP INC. DCA220SSJU4F Rev. #3 (12/13/17)



**MULTIQUIP** POST OFFICE BOX 6254 CARSON, CA 90749 310-537-3700 • 800-883-2551 FAX: 310-604-3831 E-MAIL: sales@multiquip.com