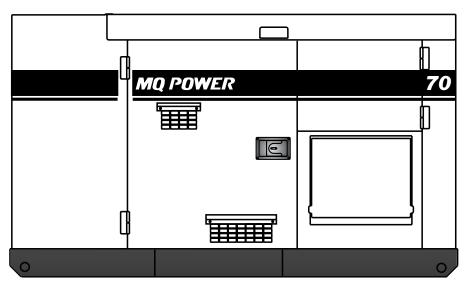


WhisperWatt™

Prime Rating — 56 kW (70 kVA) Standby Rating — 62 kW (77 kVA) Three-Phase, 60 Hertz, 0.8 PF



STANDARD FEATURES

- Heavy duty, 4-cycle, direct injection, diesel engine provides maximum reliability.
- Brushless alternator reduces service and maintenance requirements and meets temperature rise standards for Class H insulation systems.
- Open delta excitation design provides virtually unlimited excitation for maximum motor starting capability.
- Automatic voltage regulator (AVR) provides precise regulation.
- Electronic Governor Control maintains frequency to within ±0.25% from no load to full load.
- Full load acceptance of standby nameplate rating in one step (NFPA 110, para 5-13.2.6).
- Sound attenuated, weather resistant, steel housing provides operation at 68 dB(A) at 23 feet. Fully lockable enclosure allows safe unattended operation.
- Internal fuel tank with direct reading of fuel gauge.
- Seven stage powder coat paint system provides durability and weather protection.
- Fuel/water separator removes condensation from fuel for extended engine life. Panel mounted alarm light included.
- Complete engine analog instrumentation includes DC ammeter, oil pressure gauge, water temp. gauge, fuel level gauge, tachometer/hour meter, preheat indicator, emergency shutdown monitors.

- Automatic start/stop control automatically starts the generator set during a commercial power failure when used in conjunction with a transfer switch.
- Complete generator analog instrumentation includes voltage regulator control, ammeter phase selector switch, voltmeter phase selector switch, AC voltmeter, AC ammeter, frequency meter, panel light, and circuit breaker.
- Automatic safety shutdown system monitors the water temperature, engine oil pressure, overspeed and overcrank. Warning lights indicate abnormal conditions.
- Complete power panel. Fully covered; three-phase terminals and single phase receptacles allow fast and convenient hookup for most applications including temporary power boxes, tools and lighting equipment. The GFCI receptacles are NEMA 5-20, and the auxilillary outputs use CS6369 twistlock receptacles.
- Simultaneous single and three phase power.
- Voltage selector switch offers the operator a wide range of voltages that are manually selectable. Fine tuning of the output voltage can be accomplished by adjusting the voltage regulator control knob to obtain the desired voltage.
- EPA emissions certified Interim Tier 3 emissions compliant.

DCA70SSIU2 MULTIQUIR MQ POWER Series Generator

SPECIFICATIONS

Generator Specifications		
Design	Revolving field, self-ventilated Drip-proof, single bearing	
Armature Connection	Star with Neutral	Zig Zag
Phase	3	Single
Standby Output	62 KW (77 KVA)	44 KW
Prime Output	56 KW (70 KVA)	40 KW
3Ø Voltage (L-L/L-N) Voltage Selector Switch at 3Ø 240/139	208Y/120, 220Y/127, 240Y/139	N/A
3Ø Voltage (L-L/L-N) Voltage Selector Switch at 3Ø 480/277	416Y/240, 440Y/254, 480Y/277	N/A
1Ø Voltage (L-L/L-N) (Voltage Selector Switch at 1Ø 240/120)	N/A	240/120
Power Factor	0.8	1.0
Voltage Regulation (No load to full load)	±0.5%	
Generator RPM	1800	
Frequency	60 Hz	
No. of Poles	4	
Excitation	Brushless with AVR	
Frequency	60 Hz	
Frequency Regulation: No Load to Full Load	Isochronous under varying loads from no load to 100% rated load	
Frequency Regulation: Steady State	±0.25% of mean value for constant loads from no load to full load.	
Insulation	Class H	
Sound Level dB(A) Full load at 23 feet	68	

Engine Specifications		
Make / Model	Isuzu / BJ-4JJ1X	
Emissions	EPA Interim Tier 3 Certified	
Starting System	Electric	
Design	4-cycle, water cooled, direct injection, turbocharged	
Displacement	183.0 in ³ (2999 cc)	
No. cylinders	4	
Bore x Stroke (mm)	95.4 x 104.9	
Gross Engine Power Output	97.9 bhp (50 kW)	
BMEP	204 psi (1409 kPa)	
Piston Speed	1237 ft./min. (6.29 m/s)	
Compression Ratio	17.5:1	
Engine Speed	1800 rpm	
Overspeed Limit	2100 rpm	
Oil Capacity	3.96 gallons (15 liters)	
Battery	12V 72Ah x 1	

Fuel System		
Recommended Fuel	ASTM-D975-No.1 & No.2-D	
Maximum Fuel Flow (per hour)	16 gallons (61 liters)	
Maximum Inlet Restriction (Hg)	5.9 in. (150 mm)	
Fuel Tank Capacity	39.6 gallons (150 liters)	
Fuel Consumption	gph	lph
At full load	4.1	15.4
At 3/4 load	3.1	11.9
At 1/2 load	2.2	8.4
At 1/4 load	1.4	5.2

2.8 hp (2.1 kW)	
) 3.09 gallons (11.7 liters)	
) 15.4 gallons (58.5 liters)	
nute) 2260 Btu (2.38 MJ)	
ute) 578 Btu (0.61 MJ)	
d 6.1 psi (42 kPa)	
21 feet (6.4 meters)	
104°F (40°C)	
138 cfm (3.9 m ³ /min)	
n 25 in. H ₂ O (6.25 kPa)	
526 cfm (14.9 m ³ /min)	
3240 cfm (91.8 m ³ /min)	
332 cfm (9.4 m ³ /min)	
932°F (500°C)	
53.2 in. H ₂ O (13.3 kPa)	
Maximum Amps	
155.4 Amps (4 wire) 168A x 2 (Zigzag)	
77.8 Amps (4 wire) 168A (Zigzag)	
168 Amps	
84 Amps	
175 Amps	
84 Amps	
) 1 1	

WARRANTY*

Isuzu Engine

12 months from date of purchase with unlimited hours or 24 months from date of purchase with 2000 hours (whichever comes first).

Generator

24 months from date of purchase or 2000 hours (whichever occurs first). **Trailer**

12 months excluding normal wear items.

*Refer to the express written, one-year limited warranty sheet for additional information.

NOTICE

Generator is not intended for use in enclosed areas or where free flow of air is restricted.

Backfeed to a utility system can cause electrocution, shock and/ or property damage. **DO NOT** connect to any building's electrical system except through an approved device.

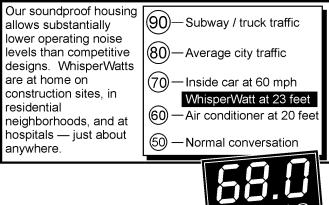
Specifications are subject to change without notice.



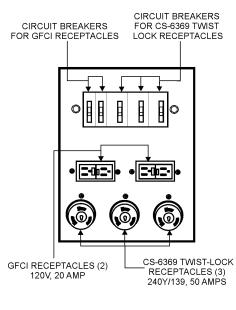
DCA70SSIU2

MQ POWER Series Generator

MQ POWER DECIBEL LEVELS



GENERATOR OUTPUT PANEL



OPTIONAL GENERATOR FEATURES

- Battery Charger provides fully automatic and selfadjusting charging to the generator's battery system.
- Jacket Water Heater for easy starting in cold weather climates.
- Special Batteries long life batteries provide extra engine cranking power.
- Low Coolant Level Shutdown provides protection from critically low coolant levels. Includes control panel warning light.
- Spring Isolaters provides extra vibration protection for standby applications.
- Trailer Mounted Package meets National Highway Traffic Safety Administration (NHTSA) regulations. Trailer is equipped with electronic or surge brakes with double or triple axle configuration.

OPTIONAL CONTROL FEATURES

Emergency Stop Switch — when manually activated shuts down generator in the event of an emergency.

OPTIONAL FUEL CELL FEATURES

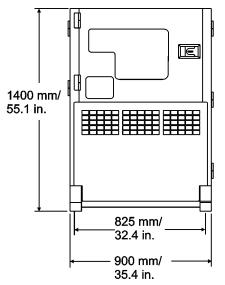
- Trailer fuel tank a second fuel cell located in the trailer allows for extended run time.
- Subbase fuel cells (single wall) additional fuel cell for extended runtime operation.
 - 12 hours of minimum run time.
 - 24 hours of minimum run time.
- Subbase fuel cells (double wall) additional fuel cell for extended runtime operation. Contains a leak sensor, low fuel level switch, and a secondary containment tank. UL142 listed.
 - 12 hours of minimum run time.
 - 24 hours of minimum run time.
- Audible alarm alerts operator of abnormal conditions

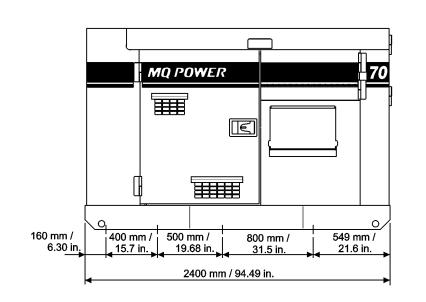
OPTIONAL OUTPUT CONNECTIONS

- Cam-Lok Connectors provides quick disconnect alternative to bolt-on connectors.
- Pin and Sleeve Connectors provides industry standard connectors for all voltage requirements.
- Output Cable Type G, Type W

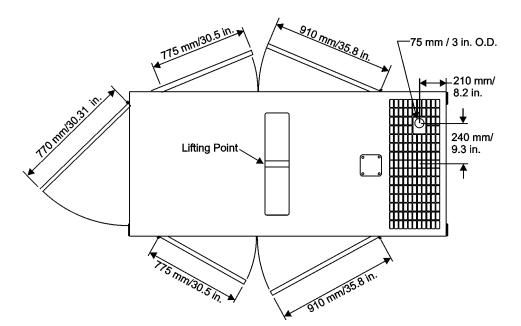
MULTIQUIR DCA70SSIU2 MQ POWER Series Generator

DIMENSIONS





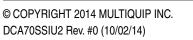
Weight	
Dry Weight	2,701 lbs. (1,225 kg)
Wet Weight	3,035 lbs. (1,376 kg)
Max. Lifting Point Capacity	5,150 lbs. (2,335 kg)



Generator can be placed on MQ PowerTrailersTRLR70,TRLR70XF, TRLR75XF, and TRLR85XF.

Manufactured by Denyo Co.

Your Multiquip dealer is:





MULTIQUIP POST OFFICE BOX 6254 CARSON, CA 90749 310-537-3700 • 800-883-2551 FAX: 310-604-3831 E-MAIL: sales@multiquip.com WEBSITE: www.multiquip.com